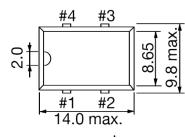
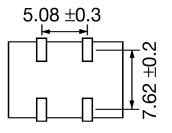


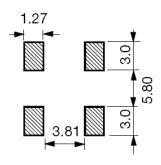




Package Dimensions (mm)







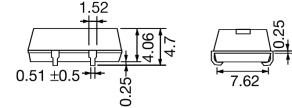


Figure 1) Top, Side, and Bottom views

Pin Connections			
#1	Tri-State		
#2	Ground		
#3	Output		
#4	VCC		

Tri-State Control Voltage			
8FMX	8FA3X	Output	
Pin 1	Pin 1	Pin 3	
Open**	Open**	Oscillation	
2V Min	2.4V Min	Oscillation	
0.8 Max	0.6 Max	High Impedance	

** An internal pullup resistor from pin 1 to 4 allows active output if pin 1 is left open.

Figure 2) Land Pattern