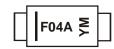


Ordering Information (Note 5)

Part Number	Case	Packaging	
DFLS240-7	PowerDI®123	3000/Tape & Reel	

Notes: 5. For packaging details, go to our website at http://www.diodes.com/datasheets/ap02007.pdf.

Marking Information



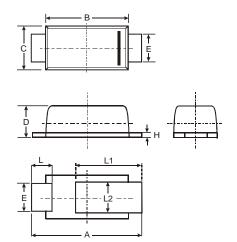
F04A = Product Type Marking Code YM = Date Code Marking Y = Year (ex: R = 2004) M = Month (ex: 9 = September)

Date Code Key

zato oda noj												
Year	2003	2004	4 20	005	2006	2007	2008	2009	20)10	2011	2012
Code	Р	R	,	S	Т	U	V	W		X	Υ	Z
Month	Jan	Feb	Mar	Apr	May	Jun	Jul	Aug	Sep	Oct	Nov	Dec
Code	1	2	3	4	5	6	7	8	9	0	N	D

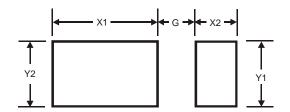


Package Outline Dimensions



	PowerDI [®] 123						
Dim	Min	Max	Тур				
Α	3.50	3.90	3.70				
В	2.60	3.00	2.80				
С	1.63	1.93	1.78				
D	0.93	1.00	0.98				
Е	0.85	1.25	1.00				
Н	0.15	0.25	0.20				
L	0.55	0.75	0.65				
L1	1.80	2.20	2.00				
L2	0.95	1.25	1.10				
All Dimensions in mm							

Suggested Pad Layout



Dimensions	Value (in mm)
G	1.0
X1	2.2
X2	0.9
Y1	1.4
Y2	1.4

IMPORTANT NOTICE

Diodes Incorporated and its subsidiaries reserve the right to make modifications, enhancements, improvements, corrections or other changes without further notice to any product herein. Diodes Incorporated does not assume any liability arising out of the application or use of any product described herein; neither does it convey any license under its patent rights, nor the rights of others. The user of products in such applications shall assume all risks of such use and will agree to hold Diodes Incorporated and all the companies whose products are represented on our website, harmless against all damages.

LIFE SUPPORT

Diodes Incorporated products are not authorized for use as critical components in life support devices or systems without the expressed written approval of the President of Diodes Incorporated.