Selection Guide										
Part No.	Dice	Lens Type	lv (mcd) [2] @ 20mA		Viewing Angle [1]					
			Min.	Тур.	201/2					
KPT-3216MGC	Mega Green (AlGaInP)	WATER CLEAR	36	70	120°					

Notes:

1. 01/2 is the angle from optical centerline where the luminous intensity is 1/2 of the optical peak value.

2. Luminous intensity/ luminous Flux: +/-15%.

Electrical / Optical Characteristics at TA=25°C

Symbol	Parameter	Device	Тур.	Max.	Units	Test Conditions
λpeak	Peak Wavelength	Mega Green	574		nm	I⊧=20mA
λD [1]	Dominant Wavelength	Mega Green	570		nm	I⊧=20mA
Δλ1/2	Spectral Line Half-width	Mega Green	26		nm	I⊧=20mA
С	Capacitance	Mega Green	20		pF	VF=0V;f=1MHz
Vf [2]	Forward Voltage	Mega Green	2.1	2.5	V	I⊧=20mA
lr	Reverse Current	Mega Green		10	uA	VR=5V

Notes:

1.Wavelength: +/-1nm. 2. Forward Voltage: +/-0.1V.

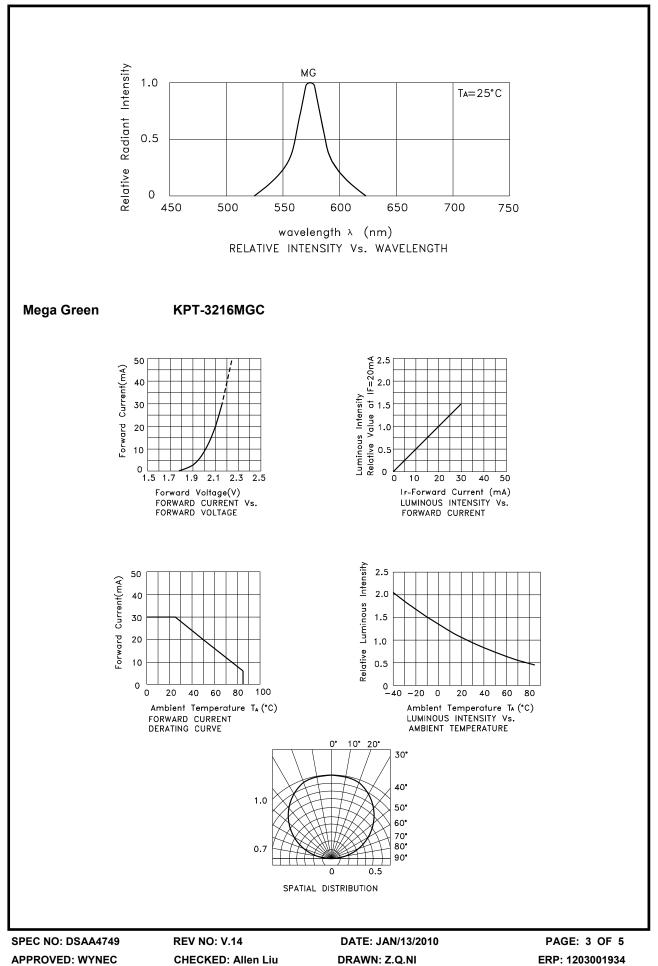
Absolute Maximum Ratings at TA=25°C

Parameter	Mega Green	Units		
Power dissipation	75	mW		
DC Forward Current	30	mA		
Peak Forward Current [1]	150	mA		
Reverse Voltage	5	V		
Operating Temperature	-40°C To +85°C			
Storage Temperature	-40°C To +85°C			

Note:

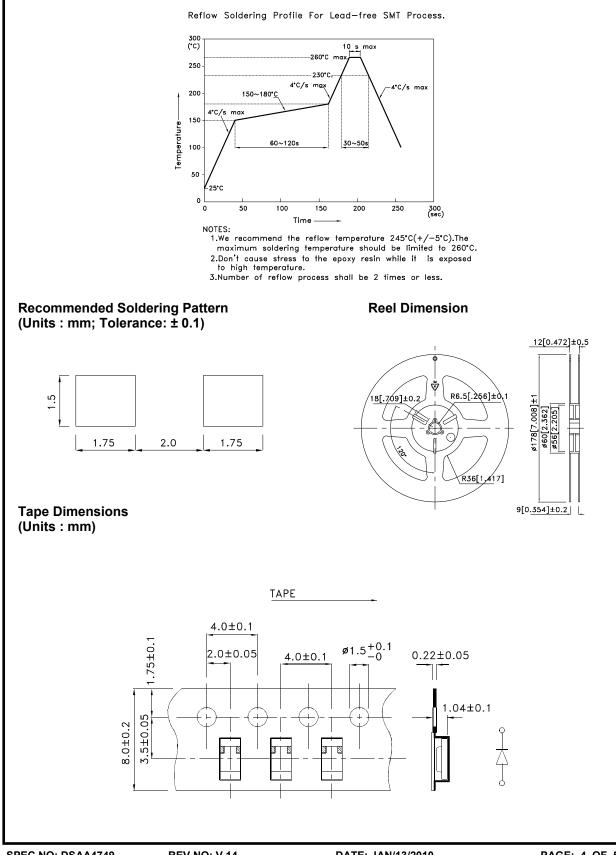
1. 1/10 Duty Cycle, 0.1ms Pulse Width.

SPEC NO: DSAA4749 APPROVED: WYNEC

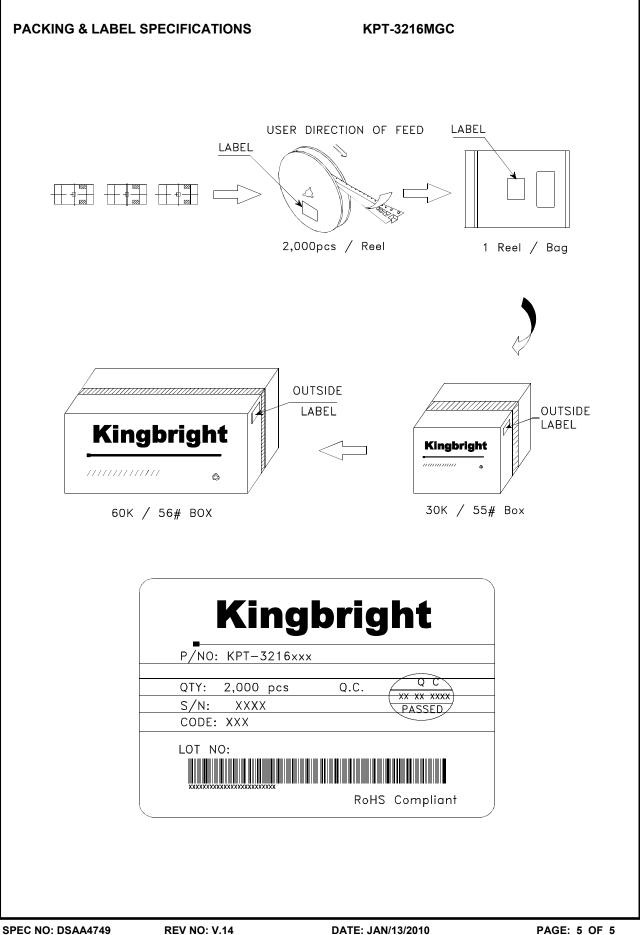


KPT-3216MGC

Reflow soldering is recommended and the soldering profile is shown below. Other soldering methods are not recommended as they might cause damage to the product.



SPEC NO: DSAA4749 APPROVED: WYNEC REV NO: V.14 CHECKED: Allen Liu DATE: JAN/13/2010 DRAWN: Z.Q.NI PAGE: 4 OF 5 ERP: 1203001934



APPROVED: WYNEC

REV NO: V.14 CHECKED: Allen Liu DATE: JAN/13/2010 DRAWN: Z.Q.NI PAGE: 5 OF 5 ERP: 1203001934