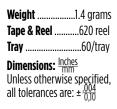
# **SMT Power Inductors**

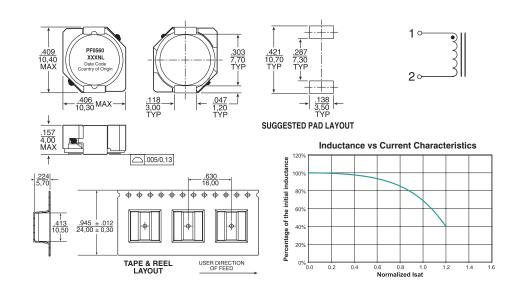
Shielded Drum Core - PF0560NL Series



## Mechanicals Schematic

### PF0560.XXXNL





#### **Notes:**

- 1. Unless otherwise specified, all testing is made at 100kHz, 0.1VAC.
- Optional Tape & Reel packaging can be ordered by adding a "T" suffix to the part number (i.e P1166.102NL becomes P1166.102NLT). Pulse complies with industry standard Tape and Tape & Reel specification EIA481.
- 3. The "NL" suffix indicates an RoHS-compliant part numer. Non-NL suffixed parts are not necessarily RoHS compliant, but are electrically and mechanically equivalent to NL versions. If a part number does not have the "NL" version, but an RoHS compliant version is required, please contact Pulse for availability.
- 4. Temperature of the component (ambient plus temperature rise) must be within specified operating temperature range.
- 5. The rated current (Irated) as listed is either the saturation current or the heating current depending on which value is lower.
- 6. The saturation current, Isat, is the current at which the component inductance drops by the indicated percentage (typical) at an ambient temperature of 25C. This current is determined by placing the component in the specified ambient environment and applying a short duration pulse current (to eliminate self-heating effects) to the component.
- 7. The heating current, Idc, is the DC current required to raise the component temperature by the indicated delta (approximately). The heating current isdetermined by mounting the component on a typical PCB and applying current for 30 minutes. The temperature is measured by placing the thermocouple on top of the unit under test.

8. In high volt\*time (Et) or ripple current applications, additional heating in the component can occur due to core losses in the inductor which may necessitate derating the current in order to limit the temperature rise of the component. In order to determine the approximate total loss (or temperature rise) for a given application, both copper losses and core losses should be taken into account.

## **Estimated Temperature Rise:**

Trise = [Total loss (mW) / K0].833(°C)

Total Loss = Copper loss + Core loss (mW)

Copper loss =  $I_{RMS}^2$  x DCR (Typical) (mW)

Irms =  $[I_Dc^2 + \Delta I^2 / 12]^{1/2}$  (A)

Core loss = K1 x f (kHz) $^{1.23}$  x Bac (Ga) $^{2.38}$  (mW)

Bac (peak to peak flux density) =  $K2 \times \Delta I$  (Ga)

[= K2/L ( $\mu$ H) x Et (V- $\mu$ Sec) (Ga)]

where f varies between 25kHz and 1MHz, and Bac is less than 2500 Gauss.

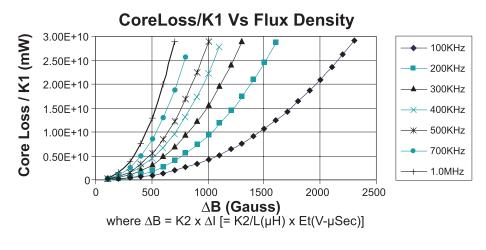
K2 is a core size and winding dependent value and is given for each p/n in the proceeding datasheets. K0 & K1 are platform and material dependant constants and are given in the table below for each platform.

# **SMT Power Inductors**

Shielded Drum Core - PF0560NL Series



Part No.	Trise Factor (KO)	Core Loss Factor (K1)		
PG0085/86	2.3	5.29E-10		
PG0087	5.8	15.2E-10		
PG0040/41	0.8	2.80E-10		
P1174	0.8	6.47E-10		
PF0601	4.6	14.0E-10		
PF0464	3.6	24.7E-10		
PF0465	3.6	33.4E-10		
P1166	1.9	29.6E-10		
P1167	2.1	42.2E-10		
PF0560NL	5.5	136E-10		
P1168/69	4.8	184E-10		
P1170/71	4.3	201E-10		
P1172/73	5.6	411E-10		
PF0552NL	8.3	201E-10		
PF0553NL	7.1	411E-10		



Take note that the component's temperature rise varies depending on the system condition. It is suggested that the component be tested at the system level, to verify the temperature rise of the component during system operation.

## For More Information

101 Wiote information							
Pulse Worldwide Headquarters 15255 Innovation Drive Ste 100 San Diego, CA 92128 U.S.A.	Pulse Europe Pulse Electronics GmbH Am Rottland 12 58540 Meinerzhagen Germany	Pulse China Headquarters Pulse Electronics (ShenZhen) CO., LTD D708, Shenzhen Academy of Aerospace Technology, The 10th Keji South Road, Nanshan District, Shenzhen, P.R. China 518057	Pulse North China Room 2704/2705 Super Ocean Finance Ctr. 2067 Yan An Road West Shanghai 200336 China	Pulse South Asia 3 Fraser Street 0428 DUO Tower Singapore 189352	Pulse North Asia 1F., No.111 Xiyuan Road Zhongli District Taoyuan City 32057 Taiwan (R.O.C)		
Tel: 858 674 8100 Fax: 858 674 8262	Tel: 49 2354 777 100 Fax: 49 2354 777 168	Tel: 86 755 33966678 Fax: 86 755 33966700	Tel: 86 21 62787060 Fax: 86 2162786973	Tel: 65 6287 8998 Fax: 65 6280 0080	Tel: 886 3 4356768 Fax: 886 3 4356820		

Performance warranty of products offered on this data sheet is limited to the parameters specified. Data is subject to change without notice. Other brand and product names mentioned herein may be trademarks or registered trademarks of their respective owners. © Copyright, 2019. Pulse Electronics, Inc. All rights reserved.

power.pulseelectr

power.pulseelectronics.com SPM2007 24 (02/19) http://www.power.pulseelectronics.com/contact