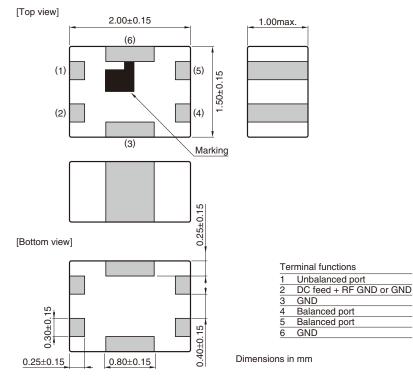
Multilayer Band Pass Filter (Balance Output Type) For 2300-2690MHz

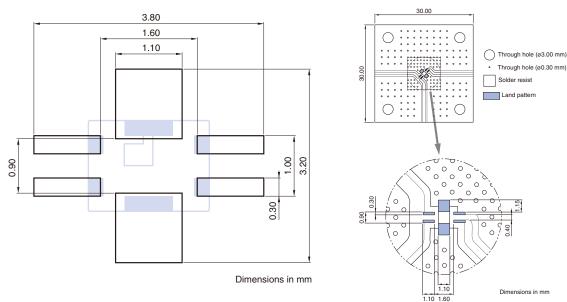
Conformity to RoHS Directive

DEA212495BT-7212A1

SHAPES AND DIMENSIONS



RECOMMENDED LAND PATTERN



EVALUATION BOARD

O RoHS Directive Compliant Product: See the following for more details related to RoHS Directive compliant products. http://product.tdk.com/en/environment/rohs/

• All specifications are subject to change without notice.

DEA212495BT-7212A1

ELECTRICAL CHARACTERISTICS

Item	Frequency Range (MHz)	Min.	Тур.	Max.
Unbalanced Port Characteristic Impedance (Ω)			50 (Nominal)	
Balanced Port Characteristic Impedance (Ω)			50 (Nominal)	
Insertion Loss (dB)	2300 to 2690	—	—	2.8
	2300 to 2690	_		3.1 (-40 to +85°C)
Attenuation (dB)	DC to 800	15		_
	800 to 960	35	—	—
	960 to 1700	15	_	_
	1700 to 1900	15	_	_
	1900 to 1980	10	_	_
	4900 to 5900	30	_	_
	5900 to 11000	15	_	_
Return Loss at Unbalanced Port (dB)	2300 to 2690	7	_	_
Phase Balance (deg.)	2300 to 2690	165	_	195
Amplitude Balance (dB)	2300 to 2690	-1.5	_	1.5

• Ta: +25±5°C

TEMPERATURE RANGE

Operating temperature	Storage temperature	
(° C)	(°C)	
-40 to +85	-40 to +85	

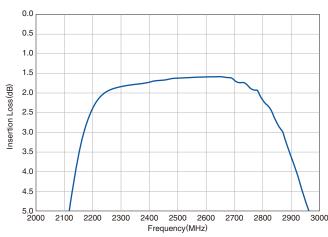
• All specifications are subject to change without notice.

DEA212495BT-7212A1

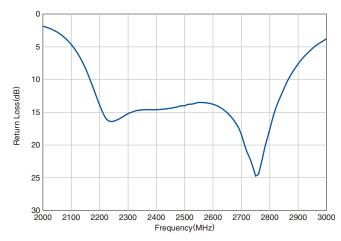
RF Components

FREQUENCY CHARACTERISTICS

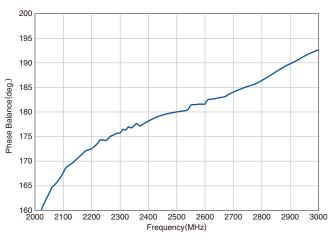


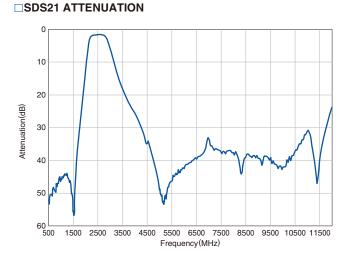


SSS11 RETURN LOSS at UNBALANCE PORT

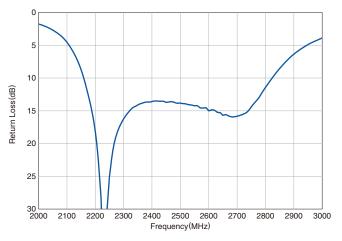




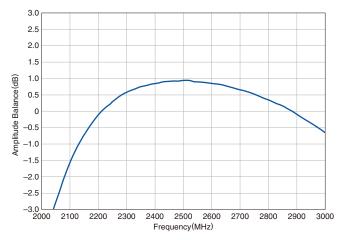




SDD22 RETURN LOSS at BALANCE PORT



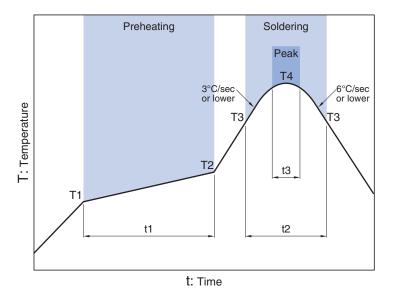




• All specifications are subject to change without notice.

⊘TDK

RECOMMENDED REFLOW PROFILE



Soldering Preheating Critical zone (T3 to T4) Peak Temp. Time Temp. Time Temp. Time T1 T2 **T**4 t1 ТЗ t2 t3* 150°C 200°C 60 to 120sec 217°C 60 to 120sec 240 to 260°C 30sec max.

 * t3 : Time within 5°C of actual peak temperature

The maximum number of reflow is 3.

• All specifications are subject to change without notice.

REMINDERS FOR USING THESE PRODUCTS

Before using these products, be sure to request the delivery specifications.

SAFETY REMINDERS

Please pay sufficient attention to the warnings for safe designing when using these products.

▲ REMINDERS

The products listed on this catalog are intended for use in general electronic equipment (AV equipment, telecommunications equipment, home appliances, amusement equipment, computer equipment, personal equipment, office equipment, measurement equipment, industrial robots) under a normal operation and use condition.

The products are not designed or warranted to meet the requirements of the applications listed below, whose performance and/or quality require a more stringent level of safety or reliability, or whose failure, malfunction or trouble could cause serious damage to society, person or property.

Please understand that we are not responsible for any damage or liability caused by use of the products in any of the applications below or for any other use exceeding the range or conditions set forth in this catalog.

- (1) Aerospace/Aviation equipment
- (2) Transportation equipment (cars, electric trains, ships, etc.)
- (3) Medical equipment
- (4) Power-generation control equipment
- (5) Atomic energy-related equipment
- (6) Seabed equipment
- (7) Transportation control equipment

- (8) Public information-processing equipment
- (9) Military equipment
- (10) Electric heating apparatus, burning equipment
- (11) Disaster prevention/crime prevention equipment
- (12) Safety equipment
- (13) Other applications that are not considered general-purpose applications

When using this product in general-purpose applications, you are kindly requested to take into consideration securing protection circuit/ equipment or providing backup circuits, etc., to ensure higher safety.

• All specifications are subject to change without notice.

[•] Before using these products, be sure to request the delivery specifications.