

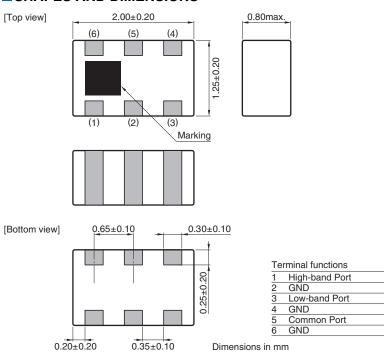
Multilayer Diplexer

For 2400-2500MHz / 5150-5850MHz

Conformity to RoHS Directive

DPX205850DT-9036A1-H

SHAPES AND DIMENSIONS



 $[\]bigcirc \, \mathsf{RoHS} \,\, \mathsf{Directive} \,\, \mathsf{Compliant} \,\, \mathsf{Product} . \,\, \mathsf{See} \,\, \mathsf{the} \,\, \mathsf{following} \,\, \mathsf{for} \,\, \mathsf{more} \,\, \mathsf{details.https://product.tdk.com/info/en/environment/rohs/index.html \,\, \mathsf{product} . \,\, \mathsf{product}$

[•] All specifications are subject to change without notice.

[•] Before using these products, be sure to request the delivery specifications.



ELECTRICAL CHARACTERISTICS

□LOW-BAND

Item	Frequency Range (MHz)	Min.	Тур.	Мах.
Insertion Loss (dB)	2400 to 2500	_	1.84	2.20
insertion Loss (db)	2400 to 2500	_	_	2.40 (-40 to +85°C)
	824 to 915	30	36	_
	1545 to 1610	30	33	_
	1710 to 1990	30	34	_
Attenuation (dB)	2110 to 2170	25	28	_
Atteridation (db)	3200 to 3600	8	10	_
	3700 to 3900	12	17	_
	4800 to 5000	28	43	_
	7200 to 7500	25	41	_
Characteristic Impedance (Ω)			50 (Nominal)	

[•] Ta: +25±5°C

□HIGH-BAND

Item	Frequency Range (MHz)	Min.	Тур.	Max.
Insertion Loss (dP)	5150 to 5850	_	0.68	1.20
Insertion Loss (dB)	5150 to 5850	_	_	1.50 (-40 to +85°C)
Attenuation (dB)	1545 to 1610	20	38	_
	1710 to 1990	20	29	_
	2110 to 2170	20	26	_
	2400 to 2500	23	26	_
	3450 to 3900	8	10	_
	7250 to 7800	8	24	_
	9800 to 11700	20	32	_
Characteristic Impedance (Ω)			50 (Nominal)	

[•] Ta: +25±5°C

□ COMMON

Item	Frequency Range (MHz)	Min.	Тур.	Max.
Return Loss (dB)	2400 to 2500	9.54	16.8	
	5150 to 5850	9.54	17.7	_
Characteristic Impedance (Ω)	racteristic Impedance (Ω) 50 (Nominal)			

[·] Ta: +25±5°C

■TEMPERATURE RANGE

Operating temperature	Storage temperature		
(°C)	(°C)		
-40 to +85	-40 to +85		

[•] All specifications are subject to change without notice.

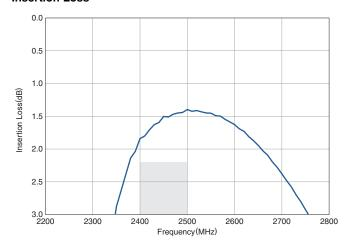
[•] Before using these products, be sure to request the delivery specifications.



FREQUENCY CHARACTERISTICS

□LOW-BAND

Insertion Loss



☐HIGH-BAND



5500

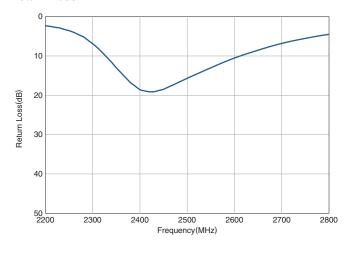
Frequency(MHz)

6000

6500

7000

Return Loss

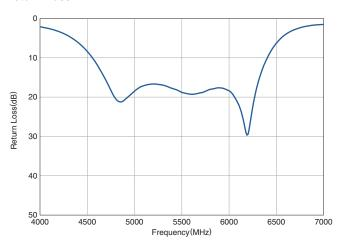


Return Loss

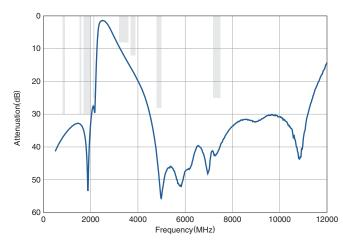
3.0 4000

4500

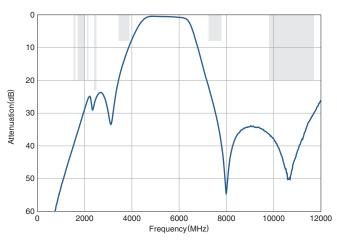
5000



Attenuation



Attenuation



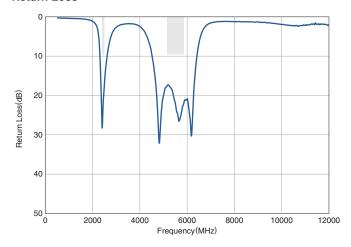
- All specifications are subject to change without notice.
- Before using these products, be sure to request the delivery specifications.



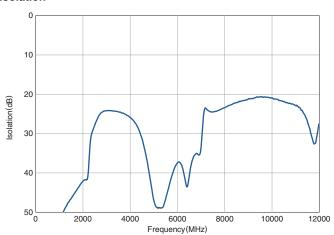
■ FREQUENCY CHARACTERISTICS

□ COMMON

Return Loss



Isolation

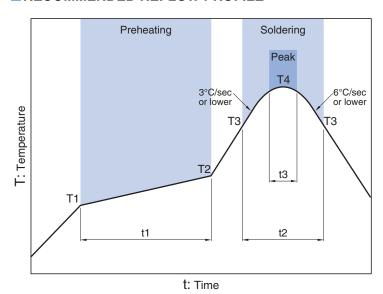


[•] All specifications are subject to change without notice.

[•] Before using these products, be sure to request the delivery specifications.



■ RECOMMENDED REFLOW PROFILE



Preheating			Soldering			
Freneating		Critical zone (T3 to T4)		Peak		
Temp.		Time	Temp.	Time	Temp.	Time
T1	T2	t1	Т3	t2	T4	t3*
150°C	200°C	60 to 120sec	217°C	60 to 120sec	240 to 260°C	30sec max.

^{*}t3: Time within 5°C of actual peak temperature

The maximum number of reflow is 3.

[•] All specifications are subject to change without notice.

[•] Before using these products, be sure to request the delivery specifications.



REMINDERS FOR USING THESE PRODUCTS

Before using these products, be sure to request the delivery specifications.

SAFETY REMINDERS

Please pay sufficient attention to the warnings for safe designing when using these products.

⚠ REMINDERS

The products listed on this catalog are intended for use in general electronic equipment (AV equipment, telecommunications equipment, home appliances, amusement equipment, computer equipment, personal equipment, office equipment, measurement equipment, industrial robots) under a normal operation and use condition.

The products are not designed or warranted to meet the requirements of the applications listed below, whose performance and/or quality require a more stringent level of safety or reliability, or whose failure, malfunction or trouble could cause serious damage to society, person or property.

Please understand that we are not responsible for any damage or liability caused by use of the products in any of the applications below or for any other use exceeding the range or conditions set forth in this catalog.

- (1) Aerospace/Aviation equipment
- (2) Transportation equipment (cars, electric trains, ships, etc.)
- (3) Medical equipment
- (4) Power-generation control equipment
- (5) Atomic energy-related equipment
- (6) Seabed equipment
- (7) Transportation control equipment

- (8) Public information-processing equipment
- (9) Military equipment
- (10) Electric heating apparatus, burning equipment
- (11) Disaster prevention/crime prevention equipment
- (12) Safety equipment
- (13) Other applications that are not considered general-purpose applications

When using this product in general-purpose applications, you are kindly requested to take into consideration securing protection circuit/ equipment or providing backup circuits, etc., to ensure higher safety.

- All specifications are subject to change without notice.
- Before using these products, be sure to request the delivery specifications.