

# T-1 3/4 (5mm) SOLID STATE LAMPS

ABSOLUTE MAXIMUM RATING (TA =25°C)				
Parameter	HER	YELLOW	GREEN	UNITS
Power Dissipation	135	85	135	mW
Peak Forward Current	90	60	90	mA
Continuous DC Forward Current	30	20	30	mA
Lead Soldering Time at 260° C	5	5	5	sec
Operating Temperature	-55 to +100	-55 to +100	-50 to +100	°C
Storage Temperature	-55 to +100	-55 to +100	-50 to +100	°C

ELECTRICAL / OPTICAL CHARACTERISTICS (TA =25°C)						
Parameter	MV3750	MV3350	MV3450			
	HLMP-3750A	HLMP-3850A	HLMP-3950A	Condition		
Luminous Intensity (mcd)				$I_F = 20mA$		
Minimum	80	80	80			
Typical	150	150	150			
Forward Voltage (V)				$I_F = 20mA$		
Maximum	3.0	3.0	3.0			
Typical	2.2	2.2	2.2			
Peak Wavelength (nm)	635	585	565	$I_F = 20mA$		
Reverse Voltage (V)	5	5	5	$I_R = 100 \mu A$		
Viewing Angle (°)	24	24	24	$I_F = 20mA$		



## T-1 3/4 (5mm) SOLID STATE LAMPS



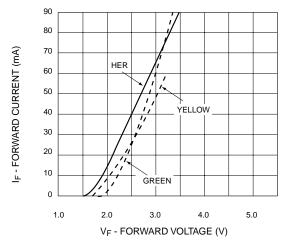


Fig. 1 Forward Current vs. Forward Voltage

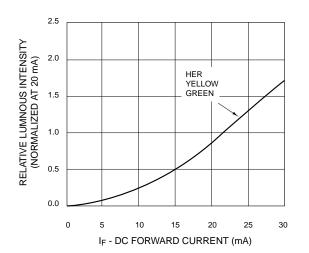


Fig. 2 Relative Luminous Intensity vs.

DC Forward Current

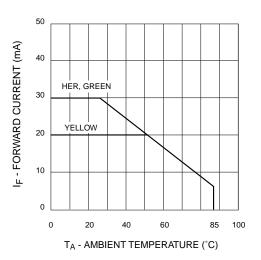


Fig. 3 Current Derating Curve

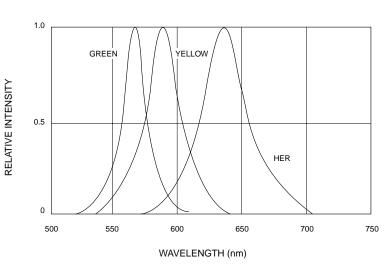
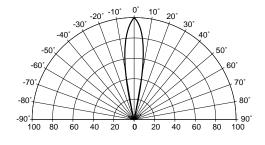


Fig. 4 Relative Intensity vs. Peak Wavelength



REL. LUMINOUS INTENSITY (%)

Fig. 5 Radiation Diagram



## T-1 3/4 (5mm) SOLID STATE LAMPS

### **DISCLAIMER**

FAIRCHILD SEMICONDUCTOR RESERVES THE THE RIGHT TO MAKE CHANGES WITHOUT FURTHER NOTICE TO ANY PRODUCTS HEREIN TO IMPROVE RELIABILITY, FUNCTION OR DESIGN. FAIRCHILD DOES NOT ASSUME ANY LIABILITY ARISING OUT OF THE APPLICATION OR USE OF ANY PRODUCT OR CIRCUIT DESCRIBED HEREIN; NEITHER DOES IT CONVEY ANY LICENSE UNDER ITS PATENT RIGHTS, NOR THE RIGHTS OF OTHERS.

## LIFE SUPPORT POLICY

FAIRCHILD'S PRODUCTS ARE NOT AUTHORIZED FOR USE AS CRITICAL COMPONENTS IN LIFE SUPPORT DEVICES OR SYSTEMS WITHOUT THE EXPRESS WRITTEN APPROVAL OF THE PRESIDENT OF FAIRCHILD SEMICONDUCTOR CORPORATION. As used herein:

- Life support devices or systems are devices or systems which, (a) are intended for surgical implant into the body,or (b) support or sustain life, and (c) whose failure to perform when properly used in accordance with instructions for use provided in labeling, can be reasonably expected to result in a significant injury of the user.
- A critical component in any component of a life support device or system whose failure to perform can be reasonably expected to cause the failure of the life support device or system, or to affect its safety or effectiveness.