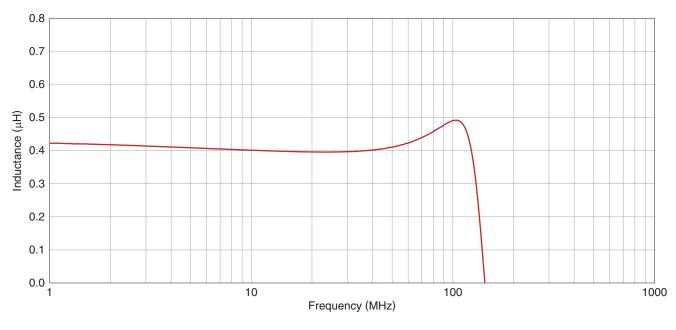
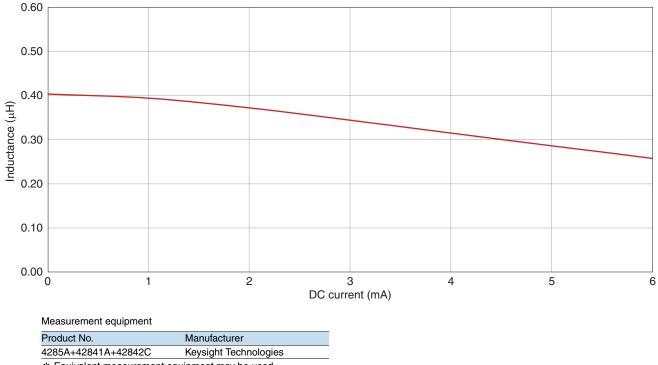
# TFM201610ALC type

### L FREQUENCY CHARACTERISTICS



Measurement equipment		
Product No.	Manufacturer	
4294A	Keysight Technologies	
* Equivalent measurement equipment may be used.		

### ■ INDUCTANCE VS. DC BIAS CHARACTERISTICS



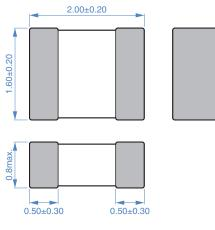
\* Equivalent measurement equipment may be used.

Please be sure to request delivery specifications that provide further details on the features and specifications of the products for proper and safe use.
 (2/4)
 Please note that the contents may change without any prior notice due to reasons such as upgrading.
 20180730

### INDUCTORS

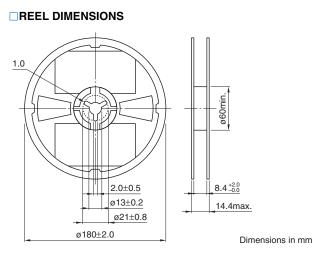
# TFM201610ALC type

#### SHAPE & DIMENSIONS

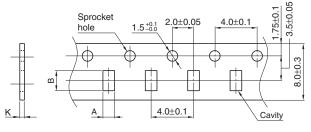


Dimensions in mm

#### PACKAGING STYLE

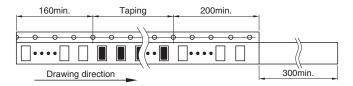


#### **TAPE DIMENSIONS**



Dimensions in mm

Туре	А	В	K
TFM201610ALC	1.8	2.2	1.1



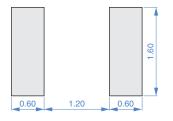
Dimensions in mm

#### **PACKAGE QUANTITY**

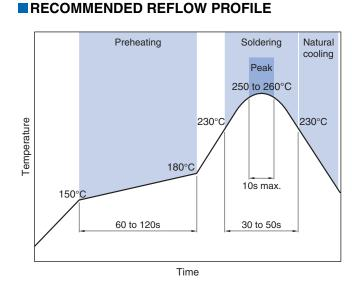
Package quantity

3000 pcs/reel

## RECOMMENDED LAND PATTERN



Dimensions in mm



Please be sure to request delivery specifications that provide further details on the features and specifications of the products for proper and safe use.
 (3/4)
 Please note that the contents may change without any prior notice due to reasons such as upgrading.
 20180730

## **REMINDERS FOR USING THESE PRODUCTS**

Before using these products, be sure to request the delivery specifications.

# SAFETY REMINDERS

Please pay sufficient attention to the warnings for safe designing when using this products.

<ul> <li>The storage period is less than 6 months. Be sure to follow the stor less).</li> <li>If the storage period elapses, the soldering of the terminal electrode</li> </ul>			
Do not use or store in locations where there are conditions such as gas corrosion (salt, acid, alkali, etc.).			
	yas corrosion (sail, aciu, aikail, etc.).		
<ul> <li>Before soldering, be sure to preheat components.</li> <li>The preheating temperature should be set so that the temperature does not exceed 150°C.</li> </ul>	e difference between the solder temperature and chip temperature		
<ul> <li>Soldering corrections after mounting should be within the range of t If overheated, a short circuit, performance deterioration, or lifespan</li> </ul>	-		
O When embedding a printed circuit board where a chip is mounted the overall distortion of the printed circuit board and partial distortion			
<ul> <li>Self heating (temperature increase) occurs when the power is tur design.</li> </ul>	ned ON, so the tolerance should be sufficient for the set thermal		
<ul> <li>Carefully lay out the coil for the circuit board design of the non-mag A malfunction may occur due to magnetic interference.</li> </ul>	netic shield type.		
$\bigcirc$ Use a wrist band to discharge static electricity in your body through	the grounding wire.		
$\bigcirc$ Do not expose the products to magnets or magnetic fields.			
$\bigcirc$ Do not use for a purpose outside of the contents regulated in the de	livery specifications.		
<ul> <li>The products listed on this catalog are intended for use in general ment, home appliances, amusement equipment, computer equipment, industrial robots) under a normal operation and use condition. The products are not designed or warranted to meet the requirement ity require a more stringent level of safety or reliability, or whose fail person or property.</li> <li>If you intend to use the products in the applications listed below or set forth in the each catalog, please contact us.</li> </ul>	nent, personal equipment, office equipment, measurement equip- n. hts of the applications listed below, whose performance and/or qual- lure, malfunction or trouble could cause serious damage to society,		
<ul> <li>(1) Aerospace/aviation equipment</li> <li>(2) Transportation equipment (cars, electric trains, ships, etc.)</li> <li>(3) Medical equipment</li> <li>(4) Power-generation control equipment</li> <li>(5) Atomic energy-related equipment</li> <li>(6) Seabed equipment</li> <li>(7) Transportation control equipment</li> <li>When designing your equipment even for general-purpose application tection circuit/device or providing backup circuits in your equipment.</li> </ul>	<ul> <li>(8) Public information-processing equipment</li> <li>(9) Military equipment</li> <li>(10) Electric heating apparatus, burning equipment</li> <li>(11) Disaster prevention/crime prevention equipment</li> <li>(12) Safety equipment</li> <li>(13) Other applications that are not considered general-purpose applications</li> <li>s, you are kindly requested to take into consideration securing pro-</li> </ul>		

A Please be sure to request delivery specifications that provide further details on the features and specifications of the products for proper and safe use. (4/4) Please note that the contents may change without any prior notice due to reasons such as upgrading.