Selection Guide

Part No.	Dice	Lens Type	lv (mcd) [2] @ 20mA		Viewing Angle [1]
		,	Min.	Тур.	201/2
KA-3528SECKT-J3	Hyper Red (AlGaInP)	Water Clear	1000	1500	120°
			*300	*450	

Notes:

- 1. θ 1/2 is the angle from optical centerline where the luminous intensity is 1/2 of the optical peak value.

Electrical / Optical Characteristics at TA=25°C

Symbol	Parameter	Device	Тур.	Max.	Units	Test Conditions
λpeak	Peak Wavelength	Hyper Red	640		nm	IF=20mA
λD [1]	Dominant Wavelength	Hyper Red	625		nm	IF=20mA
Δλ1/2	Spectral Line Half-width	Hyper Red	20		nm	IF=20mA
С	Capacitance	Hyper Red	27		pF	VF=0V;f=1MHz
VF [2]	Forward Voltage	Hyper Red	2.2	2.8	V	IF=20mA
lr	Reverse Current	Hyper Red		10	uA	VR=5V

- Notes:
 1.Wavelength: +/-1nm.
 2. Forward Voltage: +/-0.1V.
 3. Wavelength value is traceable to the CIE127-2007 compliant national standards.

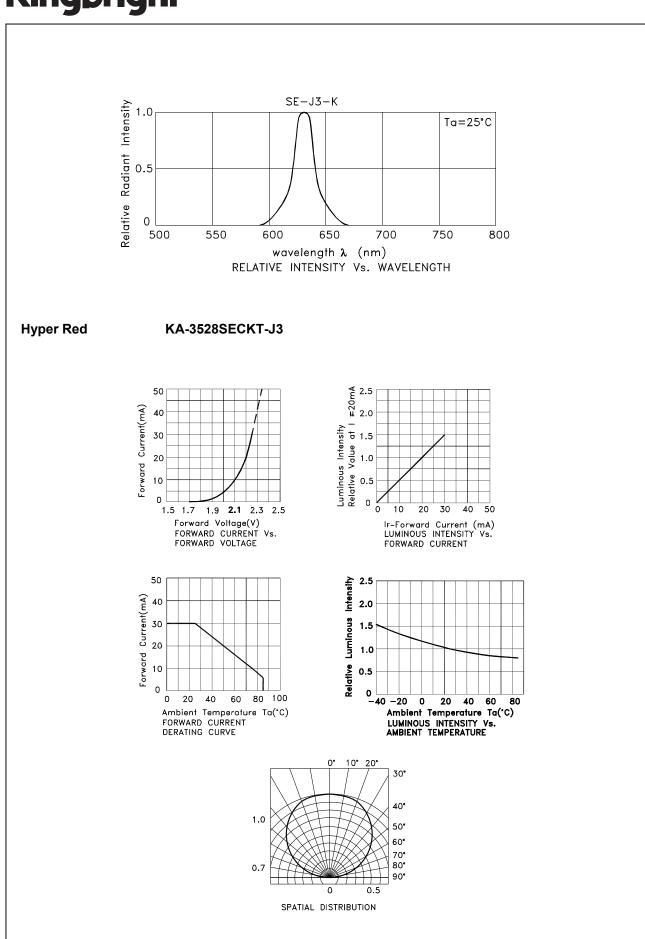
Absolute Maximum Ratings at TA=25°C

Parameter	Hyper Red	Units	
Power dissipation	84	mW	
DC Forward Current	30	mA	
Peak Forward Current [1]	150	mA	
Reverse Voltage	5	V	
Operating Temperature	-40°C To +85°C		
Storage Temperature	-40°C To +85°C		

1. 1/10 Duty Cycle, 0.1ms Pulse Width.

SPEC NO: DSAM9237 **REV NO: V.1A DATE: MAR/20/2013** PAGE: 2 OF 5 APPROVED: WYNEC **CHECKED: Allen Liu** DRAWN: Y.Liu

Luminous intensity/ luminous Flux: +/-15%.
 *Luminous intensity value is traceable to the CIE127-2007 compliant national standards.

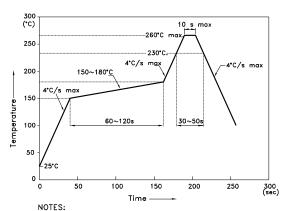


SPEC NO: DSAM9237 APPROVED: WYNEC REV NO: V.1A CHECKED: Allen Liu DATE: MAR/20/2013 DRAWN: Y.Liu PAGE: 3 OF 5

KA-3528SECKT-J3

Reflow soldering is recommended and the soldering profile is shown below. Other soldering methods are not recommended as they might cause damage to the product.

Reflow Soldering Profile For Lead-free SMT Process.



- NOTES:

 1.We recommend the reflow temperature 245°C(+/-5°C). The maximum soldering temperature should be limited to 260°C.

 2.Don't cause stress to the epoxy resin while it is exposed to high temperature.

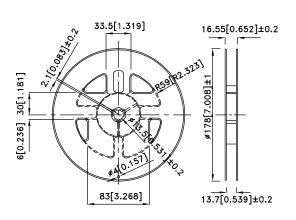
 3.Number of reflow process shall be 2 times or less.

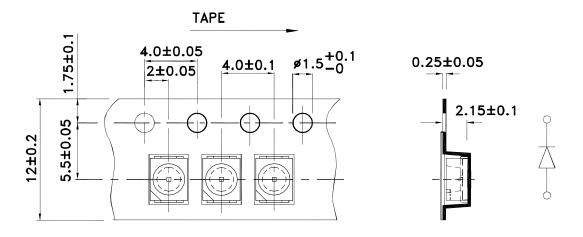
Recommended Soldering Pattern (Units: mm; Tolerance: ± 0.1)

1.5 1.6 1.5

Tape Dimensions (Units: mm)

Reel Dimension





SPEC NO: DSAM9237 APPROVED: WYNEC

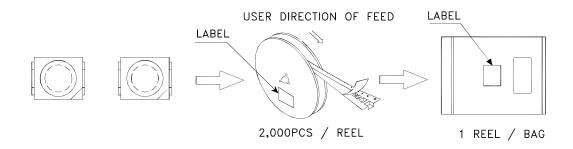
REV NO: V.1A CHECKED: Allen Liu

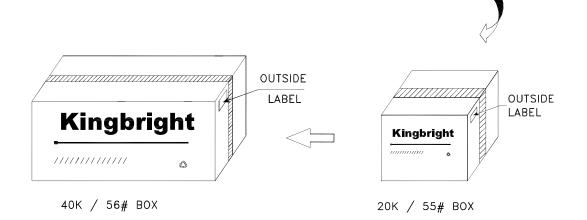
DATE: MAR/20/2013 DRAWN: Y.Liu

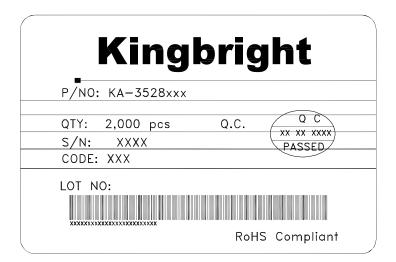
PAGE: 4 OF 5

PACKING & LABEL SPECIFICATIONS

KA-3528SECKT-J3







Detailed application notes are listed on our website. http://www.kingbright.com/application notes

SPEC NO: DSAM9237 APPROVED: WYNEC

REV NO: V.1A CHECKED: Allen Liu

DATE: MAR/20/2013 DRAWN: Y.Liu

PAGE: 5 OF 5