Glass Passivated Bridge Rectifiers



Rating and Characteristics Curves (DF005-G Thru. DF10-G)

Fig.2 - Maximum Non-Repetitive Surge Current

50

40

Pulse width 8.3ms
Single half sine wave (JEDEC Method)

Number of Cycles at 60Hz

Fig.3 - Typical Junction Capacitance

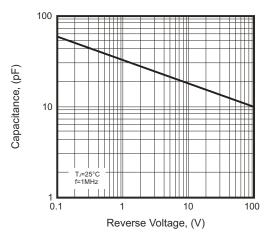


Fig.4 - Typical Forward Characteristics

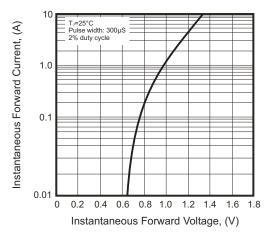
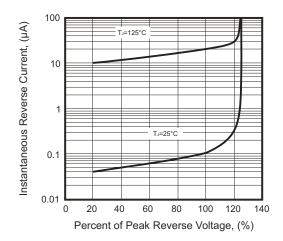


Fig.5 - Typical Reverse Characteristics



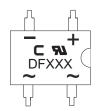
Company reserves the right to improve product design, functions and reliability without notice.

QW-BBR75



Marking Code

Part Number	Marking code	
DF005-G	DF005	
DF01-G	DF01	
DF02-G	DF02	
DF04-G	DF04	
DF06-G	DF06	
DF08-G	DF08	
DF10-G	DF10	



XX / XXX = Product type marking code □ = Comchip Logo

Standard Packaging

Case Type	TUBE PACK	
	TUBE (pcs)	BOX (pcs)
DF	50	2,500